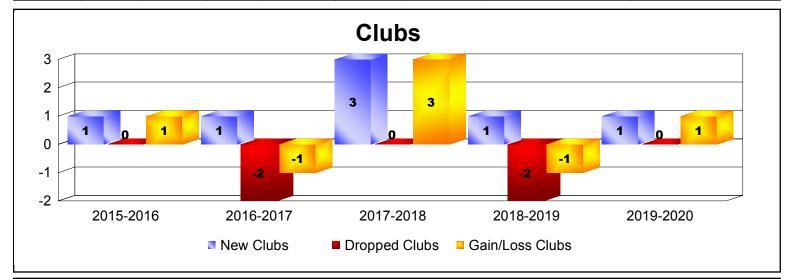
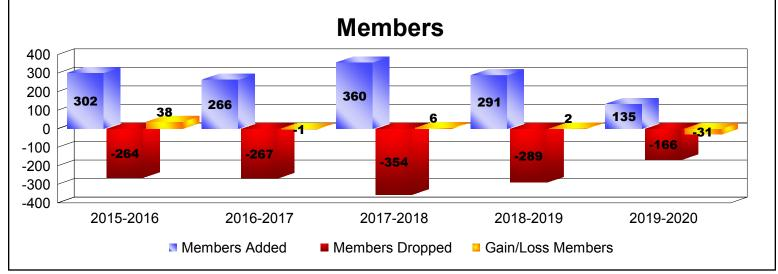
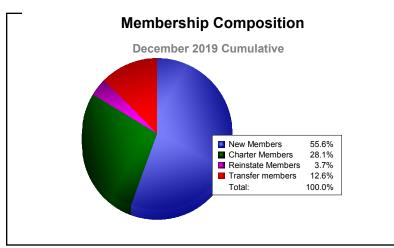
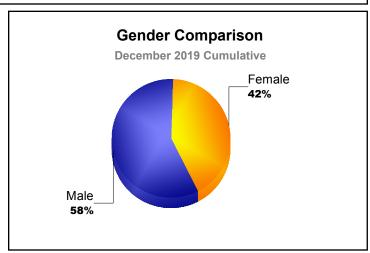
District 201Q3 As of December 2019 Cumulative

Year	New Clubs	Dropped Clubs	Gain/ Loss Clubs	New Members	Charter Members	Reinstate Members	Transfer Members	Total Member Added	Total Members Dropped	Gain/ Loss Members
2015-2016	1	0	1	237	28	9	28	302	-264	38
2016-2017	1	-2	-1	205	23	3	35	266	-267	-1
2017-2018	3	0	3	236	83	8	33	360	-354	6
2018-2019	1	-2	-1	222	26	9	34	291	-289	2
2019-2020	1	0	1	75	38	5	17	135	-166	-31
Average	1	-1	1	195	40	7	29	271	-268	3









MBR0065 Page 1 of 1 1/6/2020 4:32:51AM